

## ECS3030

nanoprecise open loop stepper positioner for linear, horizontal motion

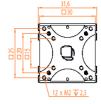
## **Technical Specifications**

travel mechanism	inertial piezo drive		
Size and Dimensions			
footprint; height	30 x 30; 9.5 mm		
maximum size	30 x 51.6: 9.5 mm		
weight (aluminum/stainless steel)	29/51 g		
Coarse Positioning Mode			
input voltage range	060V		
typical actuator capacitance	1.15 μF @ 300 K		
travel range (step mode)	20 mm		
typical minimum step size	0.05 µm		
maximum drive velocity (@ 45 V)	4.5 mm/s		
Fine Positioning Mode			
input voltage range	060V		
fine positiong range	01.6 μm		
fine positioning resolution	sub-nm		
Materials			
positioner body (/RT)	aluminum		
positioner body (/HV, /UHV)	stainless steel		
actuator	PZT ceramics		
connecting wires	insulated twisted pair, copper		
bearings	stainless steel		
Load (@ ambient conditions)	mounting orientation: axis horizontal		
maximum load	90 N (9 kg)		
maximum dynamic force along the axis	1 N		
/HL/RT - ambient conditions			
/HL/UHV - UHV conditions	3 N		
Mounting			
from the top	4 through holes dia 2.2 mm, cntrbr. f. M2		
from the bottom	4 threads for M2.5 x 2 mm		
load on top	12 threads M2 x 2.3 mm		
load at the front	L-bracket		

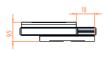
Working Conditions	ller	all versions	
mounting orientation		arbitrary	
temperature range (/RT, /HV, /L	JHV)	0100 °C	
max. bake out temperature (/UH	IV)	150 °C	
minimum pressure (/RT)		1E-4 mbar	
minimum pressure (/HV)		1E-8 mbar	
minimum pressure (/UHV)		5E-11 mbar	
Accuracy of Movement			
repeatability of step sizes		typically 5 % over full range	
forward / backward step asymme	etry	10%	
yaw angle (over 10 mm travel)		< 0.1 mrad	
pitch angle (over 10 mm travel)		< 0.1 mrad	
roll angle (over 10 mm travel)		< 0.1 mrad	
Position Encoder			
encoder options		-	
C			-11 /110/ /1110/1/
Connectors and Feedthroughs	/RT Versions 14-pole conn		all /HV, /UHV Versions
connector type	14-pole conn		
connector type	50		15-pin D-Sub connector
• •	50 cm cable v	vith connector	50 cm cable with connect
electrical feedthrough solution	50 cm cable v 		
• •	50 cm cable v		, 50 cm cable with connect
electrical feedthrough solution	50 cm cable w		, 50 cm cable with connect
electrical feedthrough solution Article Numbers	50 cm cable v	vith connector	, 50 cm cable with connect
electrical feedthrough solution Article Numbers /RT version aluminum	50 cm cable v 	vith connector 1005651	, 50 cm cable with connect
electrical feedthrough solution Article Numbers /RT version aluminum /RT version stainless steel	50 cm cable v 	vith connector 1005651 1005665	, 50 cm cable with connect
electrical feedthrough solution Article Numbers /RT version aluminum /RT version stainless steel /HV version stainless steel /UHV version stainless steel	50 cm cable v 	vith connector 1005651 1005665 1005677	, 50 cm cable with connect
electrical feedthrough solution Article Numbers /RT version aluminum /RT version stainless steel /HV version stainless steel /UHV version stainless steel /HL/RT version	50 cm cable v 	1005651 1005665 1005677 1005689 	, 50 cm cable with connect
electrical feedthrough solution Article Numbers /RT version aluminum /RT version stainless steel /HV version stainless steel /UHV version stainless steel	50 cm cable v 	vith connector 1005651 1005665 1005677	50 cm cable with connect

## **Technical Drawings**


## top view



inner position




bottom view



outer position





3D view



All rights, including rights created by patent grant or registration of a utility model or design as well as rights of technical modifications are reserved. Delivery subject to availability. Designations may be trademarks, the use of which by third parties for their own purposes may violate the rights of the trademark owners. © attocube systems AG 2001-2016. Issued 2016/1